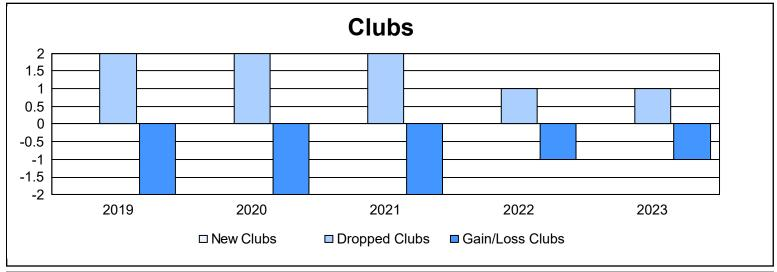
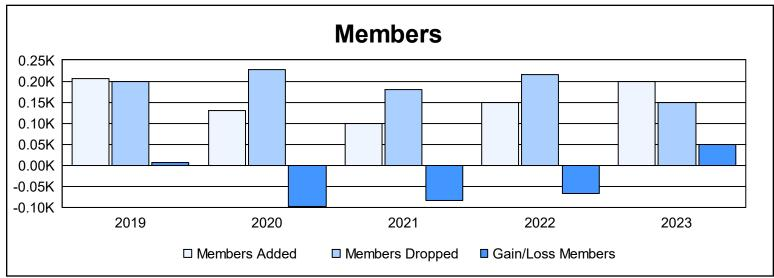
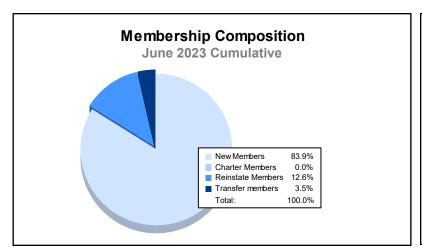
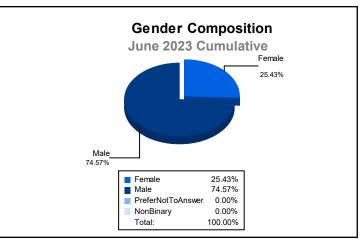
District 1 BK As of June 2023 Cumulative

Year	New Clubs	Dropped Clubs	Gain/ Loss Clubs	New Members	Charter Members	Reinstate Members	Transfer Members	Total Member Added	Total Members Dropped	Gain/ Loss Members
2018-2019	0	2	-2	173	0	27	5	205	199	6
2019-2020	0	2	-2	119	1	5	6	131	228	-97
2020-2021	0	2	-2	85	0	8	5	98	181	-83
2021-2022	0	1	-1	131	0	7	11	149	216	-67
2022-2023	0	1	-1	167	0	25	7	199	150	49
Average	0	2	-2	135	0	14	7	156	195	-38









MBR0065 Page 2 of 2 5/10/2024 0:28:48PM